

A BLUEPRINT FOR REOPENING






EXTERIOR ENTRANCES

Whether it is the front entrance or an employee entrance, make sure everyone understands the safety requirements of your facility before entering.

Safety & Instructional Signage









FACE COVERING RECOMMENDED In an effort to curb the spread of COVID-19, employees, customers and visitors are encouraged to wear a cloth

covering their mouth and

nose before entering.

YOUR LOGO HERE



EXT06

EXT02









EXT09

EXT05



EXT10

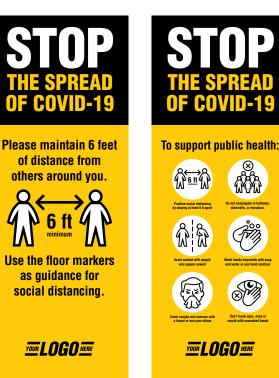




LOBBIES

Professional safety signage in your lobby will allow you to maintain your brand while providing the necessary information to everyone entering your facility.

Popup Banners







Social Distancing



FLR02



HERE

FLR03





FLR04



FLR07

FLR06





FLR08

FLR09

Counter Graphics

BAN01

TAB01





TAB02

BAN02


For the health and safety of everyone, please follow all safety and social distancing guidelines as posted throughout the building. Thank you for your cooperation. YOUR LOGO HERE

cooperation.

YOUR LOGO HERE

BAN03

TAB03



ELEVATORS

Use highly visible signage to provide instructions limiting the number of passengers on the elevator, and to help visitors keep the appropriate social distance while waiting for or riding inside the elevator.

Instructional Signage





Do not congregate in front of elevator.

Press button with your elbow or other object.

No more than 4 people on the elevator at one time.

ELE03

Social Distancing Floor Graphics





ELE05



ELEO4 ELEO6



CONFERENCE ROOMS

With new guidelines for social distancing, conference rooms and other meeting spaces will have limited occupancy. Safety signage can help easily communicate the new limitations and guidelines for the use of these spaces.

Entry Signage









INT04

INT05

Table Signs

INT01



Please do not move tables.

YOUR LOGO HERE

TAB04

TAB01



TAB02





For the health and safety of everyone, please follow all safety and social distancing

guidelines as posted throughout the building.

Thank you for your cooperation

YOUR LOGO HERE

Popup Banners



BAN02



TAB05

TAB06

TAB07



HALLWAYS AND STAIRWELLS


Helping provide appropriate social distance in hallways and stairwells will, in some cases, require changing the flow of traffic and reminding those traveling in these areas to maintain the proper distance from others.

Directional & Safety Signage












STH01

STH07





IN HALLWAY STH08

KEEP RIGHT STAY 6 FT APART Thank you for practicing social distancing. YOUR LOGO HERE

STH09

YOUR LOGO HERE

STH10

Stair Riser Signage



PLEASE KEEP YOUR DISTANCE



Be smart! Stay 6 feet

apart.

STH06

Thank you for

practicing social

distancing.


STH11



PLEASE KEEP 6 FT APART



STH12



RESTROOMS

Limiting the number of people in restrooms, providing adequate space outside the restroom for those waiting to enter, and reminding individuals of other safety precautions will be important to maintain a healthy environment.

YOUR LOGO HERE

RESTROOM

TEMPORARILY

CLOSED

DEEP CLEANING IN PROGRESS

YOUR LOGO HERE

RST02

RST04

Entry Signage







RST03


RST05

Safety Signage





Urinal Closed Signage



RST07

Sink Closed Signage



RST08



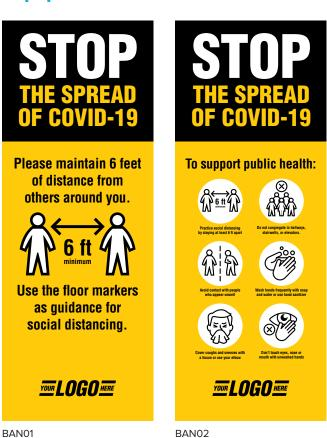
RST06



CUBICLE AND OPEN AREAS

Open areas and bullpens filled with cubicles need additional signage to limit the number of people in the space and to remind employees and visitors to maintain the proper distance. In many cases, the flow of traffic in and out of the space may need to be limited as well.

Popup Banners



Safety Signage







Core trappe and many many or find the many many or many data many many or many data many many or many data many da

SAF03

YOUR LOGO HERE

SAF04

Directional Floor Graphics

FLR13



FLR14

Social Distancing Floor Graphics



FLR01

FLR15



BREAK ROOMS/CAFETERIAS

In breakrooms and cafeterias, not only is it important to remind individuals about appropriate distancing, it will also be necessary to limit the seating capacity at tables and provide adequate space while waiting in lines.

Entry Signage

MAXIMUM OCCUPANCY

INT02





INT03

Table Signage





TAB04

TAB02

Safety Signage

YOUR LOGO HERE



AND SANITIZING

STATION

SAF01



SAF04

Directional Floor Graphics



FLR10

FLR13





ENTER

FLR14



FLR15

ENTER

HERE

Social Distancing Floor Graphics









YOUR LOGO HERE

FLR06

FLR07

FLR08

FLR09



1-800-877-3776 ThomasPrintworks.com

DALLAS

15125 Quorum Dr. Addison, TX 75001

MINNEAPOLIS

801 2nd Avenue North Minneapolis, MN 55405

FORT WORTH

805 Lamar St. Fort Worth, TX 76102

PHOENIX

817 E. Indian School Rd. Phoenix, AZ 85014

HOUSTON

707 West Rd. Houston, TX 77038

ORLANDO

6210 Hoffner Ave. #130 Orlando, FL 32822

AUSTIN

304 E. 3rd St. Austin, TX 78701

MIAMI

5000 SW 75th Ave. #114 Miami, FL 33155

SAN ANTONIO

1223 Arion Pkwy. #108 San Antonio, TX 78216